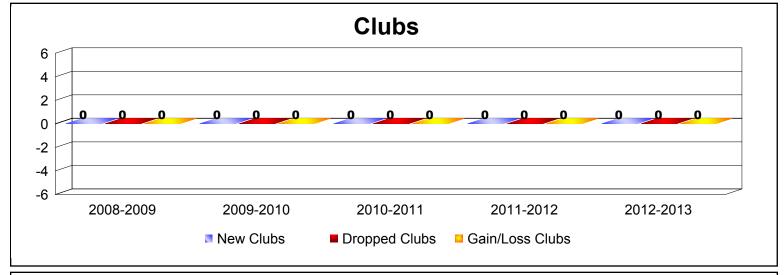
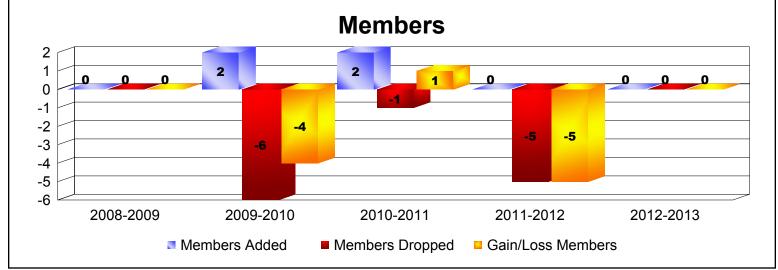
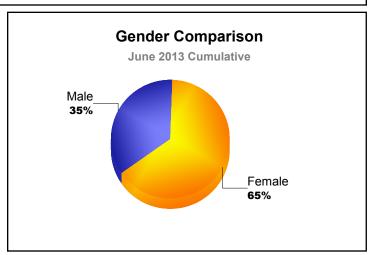
Year	New Clubs	Dropped Clubs	Gain/ Loss Clubs	New Members	Charter Members	Reinstate Members	Transfer Members	Total Member Added	Total Members Dropped	Gain/ Loss Members
2008-2009	0	0	0	0	0	0	0	0	0	0
2009-2010	0	0	0	2	0	0	0	2	-6	-4
2010-2011	0	0	0	2	0	0	0	2	-1	1
2011-2012	0	0	0	0	0	0	0	0	-5	-5
2012-2013	0	0	0	0	0	0	0	0	0	0
Average	0	0	0	1	0	0	0	1	-2	-2



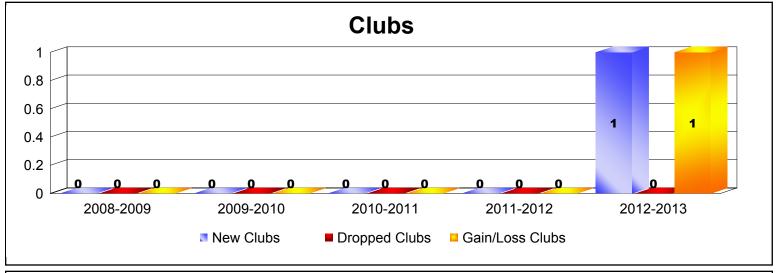


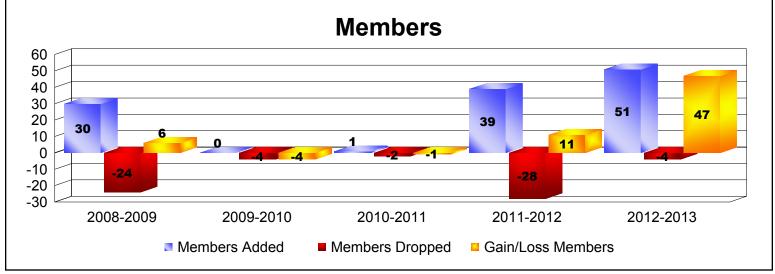


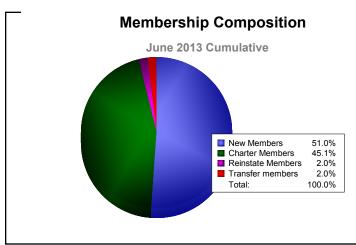


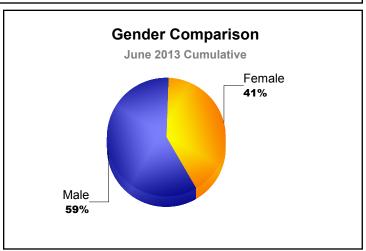
MBR0065 Page 1 of 9 9/12/2013 11:20:46AM

Year	New Clubs	Dropped Clubs	Gain/ Loss Clubs	New Members	Charter Members	Reinstate Members	Transfer Members	Total Member Added	Total Members Dropped	Gain/ Loss Members
2008-2009	0	0	0	5	0	24	1	30	-24	6
2009-2010	0	0	0	0	0	0	0	0	-4	-4
2010-2011	0	0	0	1	0	0	0	1	-2	-1
2011-2012	0	0	0	21	0	18	0	39	-28	11
2012-2013	1	0	1	26	23	1	1	51	-4	47
Average	0	0	0	11	5	9	0	24	-12	12



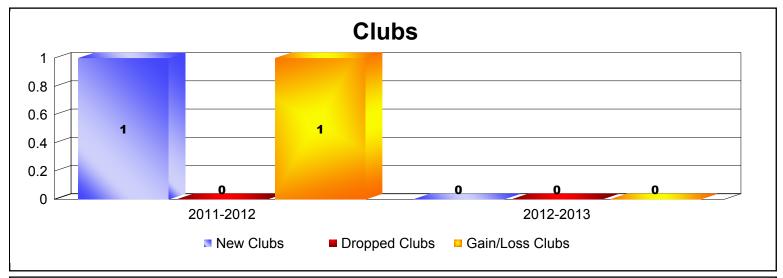


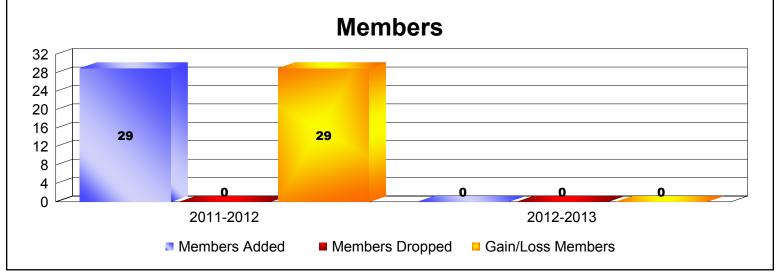





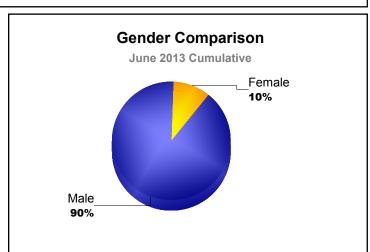
MBR0065 Page 2 of 9 9/12/2013 11:20:46AM

Year	New Clubs	Dropped Clubs	Gain/ Loss Clubs	New Members	Charter Members	Reinstate Members	Transfer Members	Total Member Added	Total Members Dropped	Gain/ Loss Members
2011-2012	1	0	1	0	29	0	0	29	0	29
2012-2013	0	0	0	0	0	0	0	0	0	0
Average	1	0	1	0	15	0	0	15	0	15



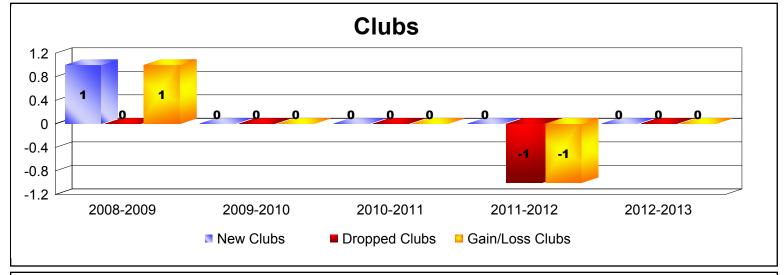


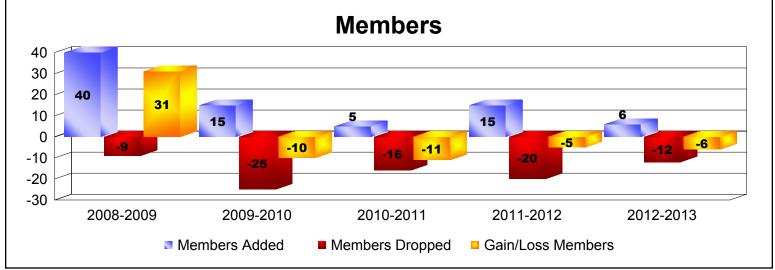


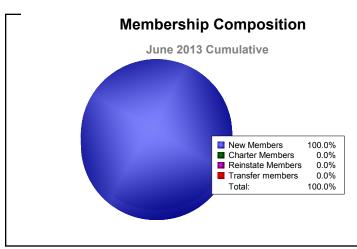


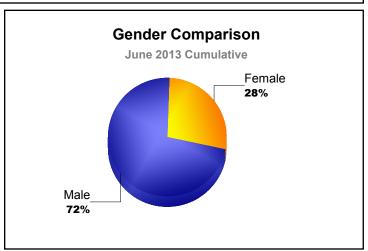
MBR0065 Page 3 of 9 9/12/2013 11:20:46AM

Year	New Clubs	Dropped Clubs	Gain/ Loss Clubs	New Members	Charter Members	Reinstate Members	Transfer Members	Total Member Added	Total Members Dropped	Gain/ Loss Members
2008-2009	1	0	1	14	24	2	0	40	-9	31
2009-2010	0	0	0	14	0	1	0	15	-25	-10
2010-2011	0	0	0	5	0	0	0	5	-16	-11
2011-2012	0	-1	-1	14	0	1	0	15	-20	-5
2012-2013	0	0	0	6	0	0	0	6	-12	-6
Average	0	0	0	11	5	1	0	16	-16	0



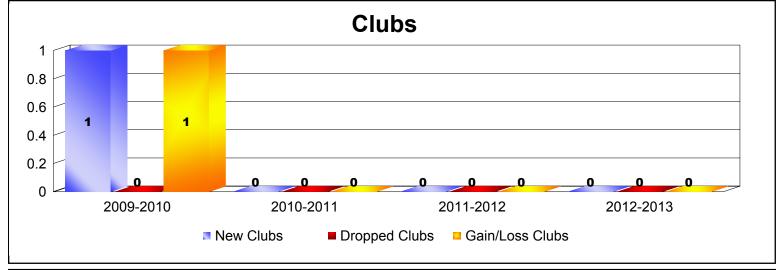


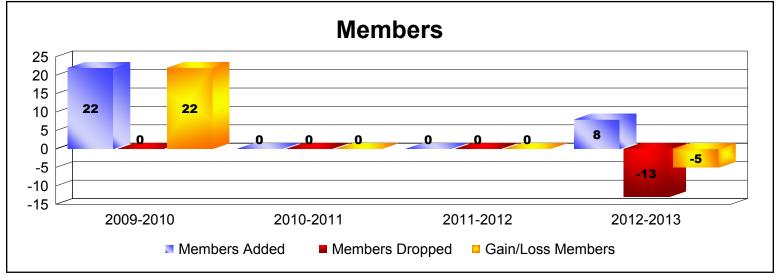


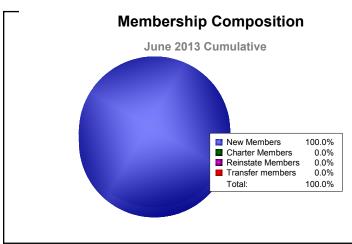


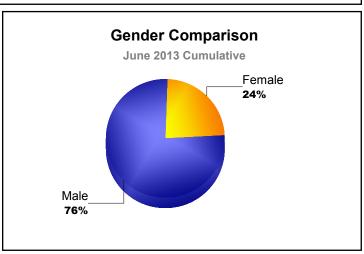
MBR0065 Page 4 of 9 9/12/2013 11:20:46AM

Year	New Clubs	Dropped Clubs	Gain/ Loss Clubs	New Members	Charter Members	Reinstate Members	Transfer Members	Total Member Added	Total Members Dropped	Gain/ Loss Members
2009-2010	1	0	1	0	22	0	0	22	0	22
2010-2011	0	0	0	0	0	0	0	0	0	0
2011-2012	0	0	0	0	0	0	0	0	0	0
2012-2013	0	0	0	8	0	0	0	8	-13	-5
Average	0	0	0	2	6	0	0	8	-3	4



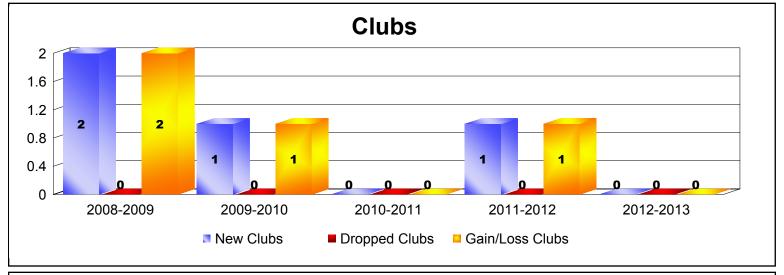


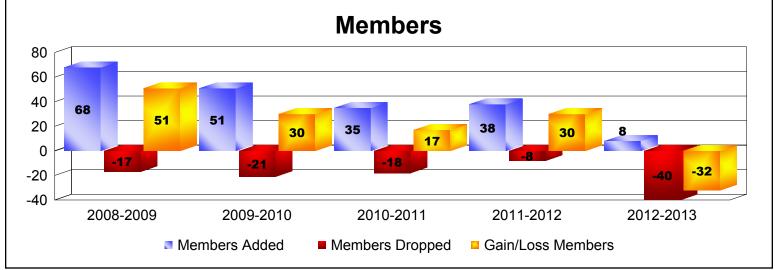


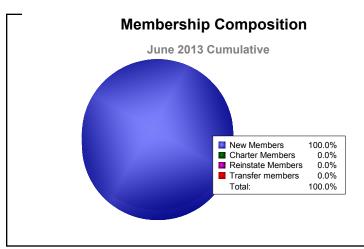


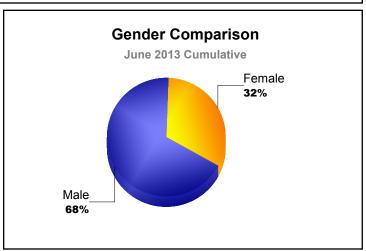
MBR0065 Page 5 of 9 9/12/2013 11:20:46AM

Year	New Clubs	Dropped Clubs	Gain/ Loss Clubs	New Members	Charter Members	Reinstate Members	Transfer Members	Total Member Added	Total Members Dropped	Gain/ Loss Members
2008-2009	2	0	2	15	52	1	0	68	-17	51
2009-2010	1	0	1	20	29	2	0	51	-21	30
2010-2011	0	0	0	32	0	2	1	35	-18	17
2011-2012	1	0	1	7	31	0	0	38	-8	30
2012-2013	0	0	0	8	0	0	0	8	-40	-32
Average	1	0	1	16	22	1	0	40	-21	19



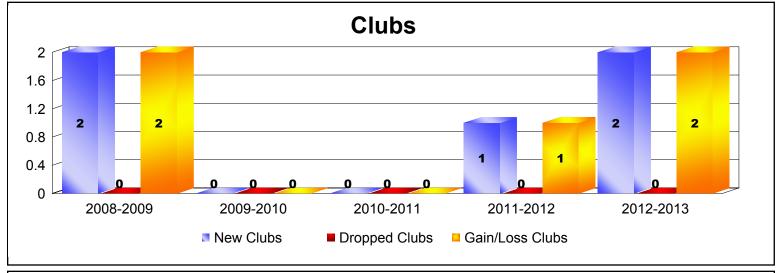


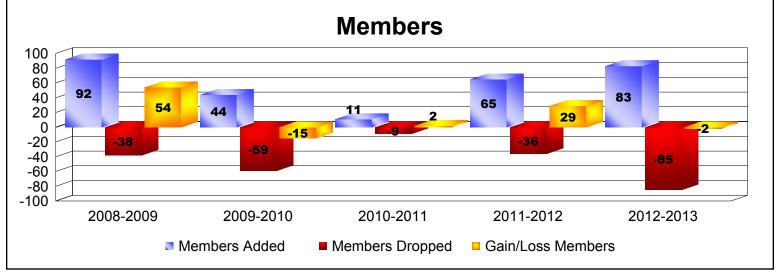


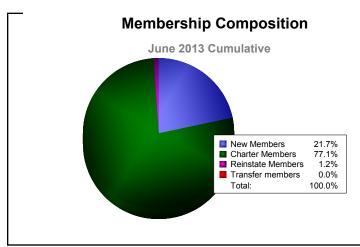


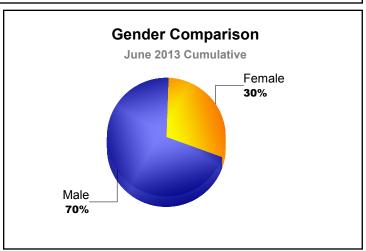
MBR0065 Page 6 of 9 9/12/2013 11:20:46AM

Year	New Clubs	Dropped Clubs	Gain/ Loss Clubs	New Members	Charter Members	Reinstate Members	Transfer Members	Total Member Added	Total Members Dropped	Gain/ Loss Members
2008-2009	2	0	2	37	52	3	0	92	-38	54
2009-2010	0	0	0	43	0	1	0	44	-59	-15
2010-2011	0	0	0	9	0	2	0	11	-9	2
2011-2012	1	0	1	32	28	2	3	65	-36	29
2012-2013	2	0	2	18	64	1	0	83	-85	-2
Average	1	0	1	28	29	2	1	59	-45	14



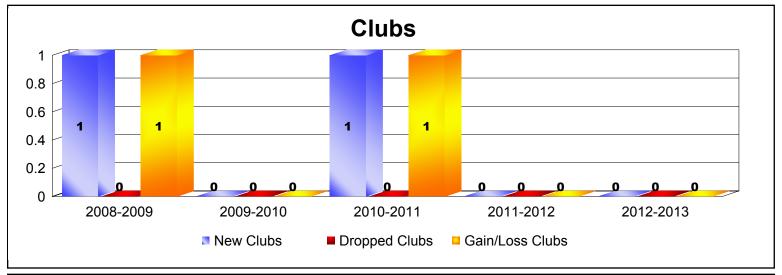


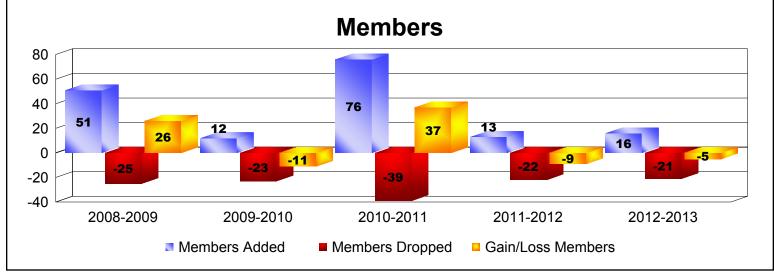


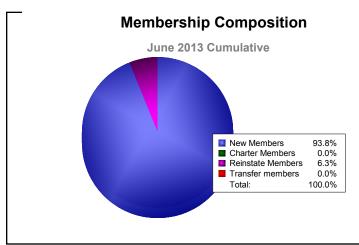


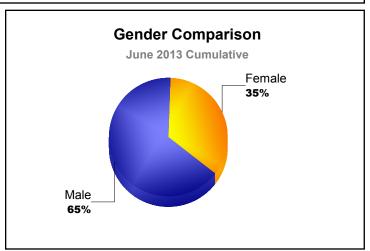
MBR0065 Page 7 of 9 9/12/2013 11:20:46AM

Year	New Clubs	Dropped Clubs	Gain/ Loss Clubs	New Members	Charter Members	Reinstate Members	Transfer Members	Total Member Added	Total Members Dropped	Gain/ Loss Members
2008-2009	1	0	1	19	31	1	0	51	-25	26
2009-2010	0	0	0	11	0	1	0	12	-23	-11
2010-2011	1	0	1	33	22	20	1	76	-39	37
2011-2012	0	0	0	7	0	4	2	13	-22	-9
2012-2013	0	0	0	15	0	1	0	16	-21	-5
Average	0	0	0	17	11	5	1	34	-26	8



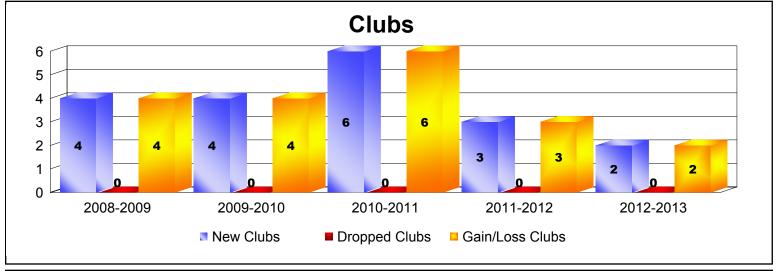


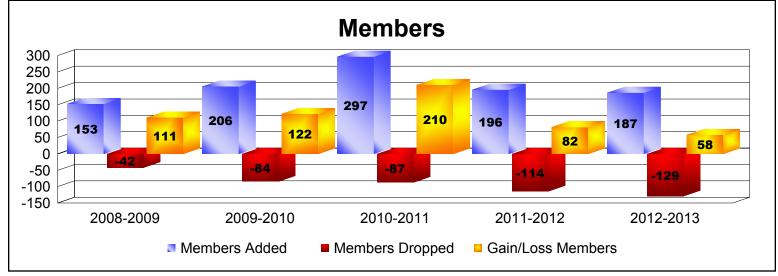


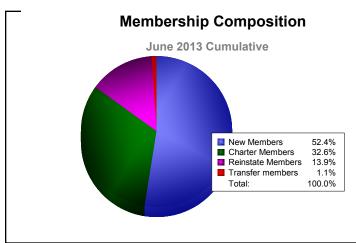


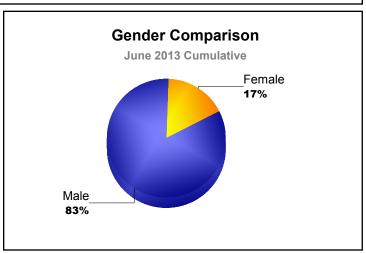
MBR0065 Page 8 of 9 9/12/2013 11:20:46AM

Year	New Clubs	Dropped Clubs	Gain/ Loss Clubs	New Members	Charter Members	Reinstate Members	Transfer Members	Total Member Added	Total Members Dropped	Gain/ Loss Members
2008-2009	4	0	4	48	104	0	1	153	-42	111
2009-2010	4	0	4	71	132	0	3	206	-84	122
2010-2011	6	0	6	103	181	13	0	297	-87	210
2011-2012	3	0	3	69	96	31	0	196	-114	82
2012-2013	2	0	2	98	61	26	2	187	-129	58
Average	4	0	4	78	115	14	1	208	-91	117









MBR0065 Page 9 of 9 9/12/2013 11:20:46AM